

higher education & training

Department: Higher Education and Training REPUBLIC OF SOUTH AFRICA

MARKING GUIDELINE

NATIONAL CERTIFICATE

COMPUTERISED FINANCIAL SYSTEMS N5

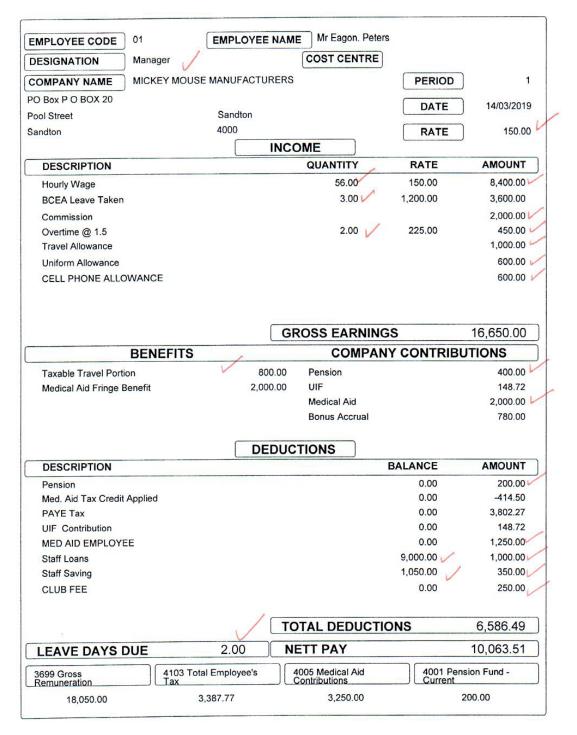
24 MAY 2019

This marking guideline consists of 11 pages.

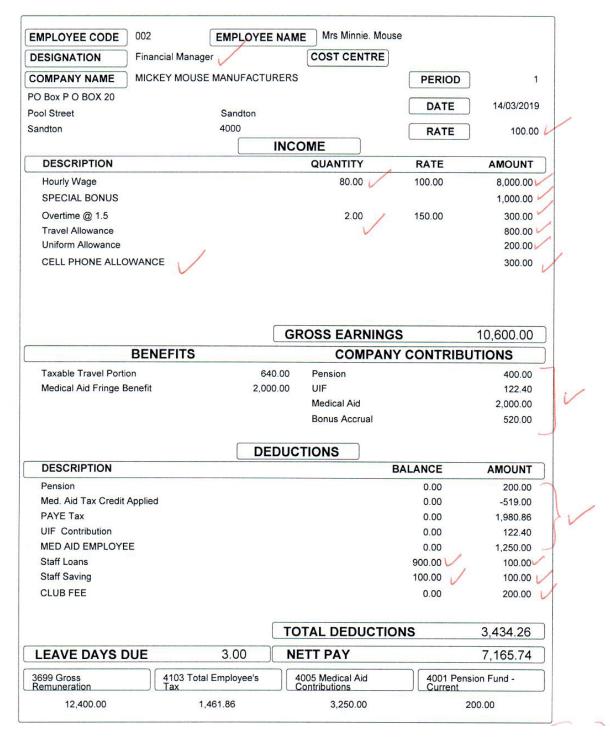
Please turn over

QUESTION 1

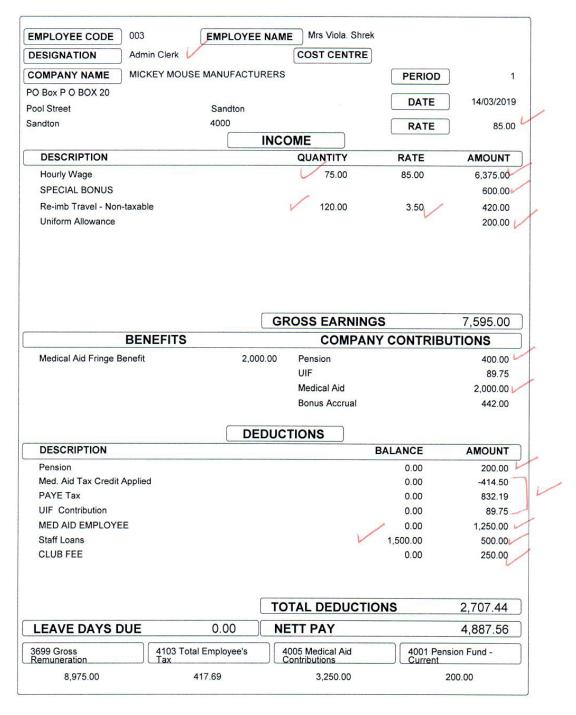
COM	PERIOD	DATE			
MICKEY MOUSE MANUFACTURERS				1	14/03/2019
EMPLOYEE CODE EMPLOYEE NAME		CC	OST CENTRE		
01	Mr Eagon. Peters				



COM	FOR EDUCATIONAL USE ONLY PANY NAME	PERIOD	DATE
MICKEY MOU	SE MANUFACTURERS	1	14/03/2019
EMPLOYEE CODE EMPLOYEE NAME		C	OST CENTRE
002	Mrs Minnie. Mouse		



COM	PERIOD	DATE	
MICKEY MOU	1	14/03/2019	
EMPLOYEE CODE	PLOYEE CODE EMPLOYEE NAME		OST CENTRE
003	Mrs Viola. Shrek		



(17)

COM	FOR EDUCATIONAL USE ONLY PANY NAME	PERIOD	DATE
MICKEY MOU	SE MANUFACTURERS	2	28/03/2019
EMPLOYEE CODE EMPLOYEE NAME		L CO	OST CENTRE
01	Mr Eagon. Peters		

EMPLOYEE CODE	01	EMPLOYEE N	AME Mr Eagon. Pete	ers	
DESIGNATION	Manager		COST CENTRE	.)	
COMPANY NAME	MICKEY MOL	ISE MANUFACTURE	RS	PERIOD	2
PO Box P O BOX 20				DATE	
Pool Street		Sandton		DATE	28/03/2019
Sandton		4000		RATE	150.00
		IN	ICOME		-
DESCRIPTION			QUANTITY	RATE	AMOUNT
Hourly Wage			80.00	150.00	12,000.00
Commission			1		1,200.00
Overtime @ 1.5			5.00	225.00	1,125.00
Overtime @ 2			2.00	300.00	600.00
Travel Allowance			V.		1,500.00
Uniform Allowance					700.00
CELL PHONE ALLC	WANCE				600.00
			GROSS EARNIN	GS	17,725.00
	BENEFITS		COMPA	NY CONTRIB	UTIONS
Taxable Travel Porti		1,200.0		NY CONTRIB	400.00
Taxable Travel Porti Medical Aid Fringe E	ion		0 Pension 0 Medical Aid	NY CONTRIB	400.00 2,000.00
	ion	1,200.0	0 Pension	NY CONTRIB	400.00
	ion	1,200.0 2,000.0	0 Pension 0 Medical Aid	NY CONTRIB	400.00 2,000.00
	ion	1,200.0 2,000.0	0 Pension 0 Medical Aid Bonus Accrual	NY CONTRIB	400.00 2,000.00
Medical Aid Fringe E	ion	1,200.0 2,000.0	0 Pension 0 Medical Aid Bonus Accrual		400.00 2,000.00 780.00
Medical Aid Fringe E DESCRIPTION Pension Med. Aid Tax Credit	ion Benefit	1,200.0 2,000.0	0 Pension 0 Medical Aid Bonus Accrual	BALANCE	400.00 2,000.00 780.00 AMOUNT
Medical Aid Fringe E DESCRIPTION Pension Med. Aid Tax Credit PAYE Tax	on Benefit Applied	1,200.0 2,000.0	0 Pension 0 Medical Aid Bonus Accrual	BALANCE 0.00 0.00 0.00	400.00 2,000.00 780.00 AMOUNT 200.00
Medical Aid Fringe E DESCRIPTION Pension Med. Aid Tax Credit PAYE Tax MED AID EMPLOYE	on Benefit Applied	1,200.0 2,000.0	0 Pension 0 Medical Aid Bonus Accrual	BALANCE 0.00 0.00 0.00 0.00	400.00 2,000.00 780.00 AMOUNT 200.00 -414.50 4,117.27 1,250.00
Medical Aid Fringe E DESCRIPTION Pension Med. Aid Tax Credit PAYE Tax MED AID EMPLOYE Staff Loans	on Benefit Applied	1,200.0 2,000.0	0 Pension 0 Medical Aid Bonus Accrual	BALANCE 0.00 0.00 0.00 0.00 8,000.00	400.00 2,000.00 780.00 AMOUNT 200.00 -414.50 4,117.27 1,250.00 1,000.00
Medical Aid Fringe E DESCRIPTION Pension Med. Aid Tax Credit PAYE Tax MED AID EMPLOYE Staff Loans Staff Saving	on Benefit Applied	1,200.0 2,000.0	0 Pension 0 Medical Aid Bonus Accrual	BALANCE 0.00 0.00 0.00 0.00 8,000.00 1,400.00	400.00 2,000.00 780.00 AMOUNT 200.00 -414.50 4,117.27 1,250.00 1,000.00 350.00
Medical Aid Fringe E DESCRIPTION Pension Med. Aid Tax Credit PAYE Tax MED AID EMPLOYE Staff Loans	on Benefit Applied	1,200.0 2,000.0	0 Pension 0 Medical Aid Bonus Accrual	BALANCE 0.00 0.00 0.00 0.00 8,000.00	400.00 2,000.00 780.00 AMOUNT 200.00 -414.50 4,117.27 1,250.00 1,000.00
Medical Aid Fringe E DESCRIPTION Pension Med. Aid Tax Credit PAYE Tax MED AID EMPLOYE Staff Loans Staff Saving	on Benefit Applied	1,200.0 2,000.0 DEDI	0 Pension 0 Medical Aid Bonus Accrual UCTIONS	BALANCE 0.00 0.00 0.00 0.00 8,000.00 1,400.00 0.00	400.00 2,000.00 780.00 AMOUNT 200.00 -414.50 4,117.27 1,250.00 1,000.00 350.00 250.00
Medical Aid Fringe E DESCRIPTION Pension Med. Aid Tax Credit PAYE Tax MED AID EMPLOYE Staff Loans Staff Saving CLUB FEE	ion Benefit Applied EE	1,200.0 2,000.0 DEDI	0 Pension 0 Medical Aid Bonus Accrual UCTIONS TOTAL DEDUCT	BALANCE 0.00 0.00 0.00 0.00 8,000.00 1,400.00 0.00	400.00 2,000.00 780.00 AMOUNT 200.00 -414.50 4,117.27 1,250.00 1,000.00 350.00 250.00 6,752.77
Medical Aid Fringe E DESCRIPTION Pension Med. Aid Tax Credit PAYE Tax MED AID EMPLOYE Staff Loans Staff Saving	ion Benefit Applied EE	1,200.0 2,000.0 DEDI	0 Pension 0 Medical Aid Bonus Accrual UCTIONS	BALANCE 0.00 0.00 0.00 0.00 8,000.00 1,400.00 0.00	400.00 2,000.00 780.00 AMOUNT 200.00 -414.50 4,117.27 1,250.00 1,000.00 350.00 250.00 250.00 6,752.77 10,972.23
Medical Aid Fringe E DESCRIPTION Pension Med. Aid Tax Credit PAYE Tax MED AID EMPLOYE Staff Loans Staff Saving CLUB FEE	on Benefit Applied EE DUE	1,200.0 2,000.0 DEDI	0 Pension 0 Medical Aid Bonus Accrual UCTIONS TOTAL DEDUCT	BALANCE 0.00 0.00 0.00 0.00 8,000.00 1,400.00 0.00	400.00 2,000.00 780.00 AMOUNT 200.00 -414.50 4,117.27 1,250.00 1,000.00 350.00 250.00 6,752.77

(6)

-6-COMPUTERISED FINANCIAL SYSTEMS N5

COM	PERIOD	DATE	
MICKEY MOUSE MANUFACTURERS		2	28/03/2019
EMPLOYEE CODE EMPLOYEE NAME		cc	OST CENTRE
002	Mrs Minnie. Mouse		

EMPLOYEE CODE	002	EMPLOYEE N		e. Mouse	
DESIGNATION	Financial Mana	ger	COST CEN	TRE	
COMPANY NAME	MICKEY MOUS	E MANUFACTURE	ERS	PERIOD	2
PO Box P O BOX 20					
Pool Street		Sandton		DATE	28/03/2019
Sandton		4000		RATE	100.00 (
		11	NCOME		
DESCRIPTION			QUANTITY	RATE	AMOUNT
Hourly Wage			78.00	100.00	7,800.00
Commission					1,500.00
Travel Allowance					800.00
Uniform Allowance					600.00
Computer Allowance					300.00 🗸
CELL PHONE ALLOV	VANCE				300.00
	BENEFITS	L	GROSS EAR	NINGS PANY CONTRII	11,300.00 BUTIONS
Taxable Travel Portion		640.			400.00
Medical Aid Fringe Be					
	enefit	2,000.	00 UIF		26.32
Medical And Philips Do	enefit	2,000.	00 UIF Medical Aid		26.32 2,000.00
Wealear Ald Things De	enefit	2,000.		ual	
	enefit		Medical Aid Bonus Accru	ial	2,000.00
DESCRIPTION	netit		Medical Aid	BALANCE	2,000.00
	nefit		Medical Aid Bonus Accru		2,000.00 520.00
DESCRIPTION			Medical Aid Bonus Accru	BALANCE	2,000.00 520.00
DESCRIPTION Pension			Medical Aid Bonus Accru	BALANCE 0.00	2,000.00 520.00 AMOUNT 200.00
DESCRIPTION Pension Med. Aid Tax Credit A			Medical Aid Bonus Accru	BALANCE 0.00 0.00	2,000.00 520.00 AMOUNT 200.00 -519.00
DESCRIPTION Pension Med. Aid Tax Credit A PAYE Tax	Applied		Medical Aid Bonus Accru	BALANCE 0.00 0.00 0.00	2,000.00 520.00 AMOUNT 200.00 -519.00 2,058.86
DESCRIPTION Pension Med. Aid Tax Credit A PAYE Tax UIF Contribution MED AID EMPLOYEE Staff Loans	Applied		Medical Aid Bonus Accru	BALANCE 0.00 0.00 0.00 0.00 0.00 750.00	2,000.00 520.00 AMOUNT 200.00 -519.00 2,058.86 26.32 1,250.00 150.00
DESCRIPTION Pension Med. Aid Tax Credit A PAYE Tax UIF Contribution MED AID EMPLOYEE Staff Loans Staff Saving	Applied		Medical Aid Bonus Accru	BALANCE 0.00 0.00 0.00 0.00 750.00 200.00	2,000.00 520.00 AMOUNT 200.00 -519.00 2,058.86 26.32 1,250.00 150.00 100.00
DESCRIPTION Pension Med. Aid Tax Credit A PAYE Tax UIF Contribution MED AID EMPLOYEE Staff Loans	Applied		Medical Aid Bonus Accru	BALANCE 0.00 0.00 0.00 0.00 0.00 750.00	2,000.00 520.00 AMOUNT 200.00 -519.00 2,058.86 26.32 1,250.00 150.00
DESCRIPTION Pension Med. Aid Tax Credit A PAYE Tax UIF Contribution MED AID EMPLOYEE Staff Loans Staff Saving	Applied		Medical Aid Bonus Accru	BALANCE 0.00 0.00 0.00 0.00 750.00 200.00 0.00	2,000.00 520.00 AMOUNT 200.00 -519.00 2,058.86 26.32 1,250.00 150.00 100.00
DESCRIPTION Pension Med. Aid Tax Credit A PAYE Tax UIF Contribution MED AID EMPLOYEE Staff Loans Staff Saving	Applied		Medical Aid Bonus Accru	BALANCE 0.00 0.00 0.00 0.00 750.00 200.00 0.00	2,000.00 520.00 AMOUNT 200.00 -519.00 2,058.86 26.32 1,250.00 150.00 100.00 250.00
DESCRIPTION Pension Med. Aid Tax Credit A PAYE Tax UIF Contribution MED AID EMPLOYEE Staff Loans Staff Saving CLUB FEE	Applied		Medical Aid Bonus Accru	BALANCE 0.00 0.00 0.00 0.00 750.00 200.00 0.00 JCTIONS	2,000.00 520.00 AMOUNT 200.00 -519.00 2,058.86 26.32 1,250.00 150.00 250.00 3,516.18 7,783.82 Pension Fund -



-7-COMPUTERISED FINANCIAL SYSTEMS N5

СОМ	PANY NAME	PERIOD	DATE
MICKEY MOUSE MANUFACTURERS		2	28/03/2019
EMPLOYEE CODE EMPLOYEE NAME		CC	ST CENTRE
003	Mrs Viola. Shrek		

			NAME Mrs Viola	. Shrek		
DESIGNATION	Admin Clerk		COST CEN	NTRE		
COMPANY NAME	MICKEY MOUS	E MANUFACTU	RERS		PERIOD	2
PO Box P O BOX 20						00/00/00/00
Pool Street		Sandton			DATE	28/03/2019
Sandton		4000			RATE	85.00
			INCOME)		
DESCRIPTION			QUANTITY	(RATE	AMOUNT
Hourly Wage			80.00	D	85.00	6,800.00
SPECIAL BONUS						600.00
Overtime @ 1.5			4.00		127.50	510.00
Overtime @ 2			4.00		170.00	680.00
Re-imb Travel - Non	-taxable		480.00		3.50	1,680.00
Uniform Allowance				V		600.00 🗸
Computer Allowance)					300.00 L
			GROSS EAR	NINGS		11,170.00
	BENEFITS		CON	IPANY	CONTRIBU	ITIONS
Medical Aid Fringe B	Benefit	2,000	0.00 Pension			400.00
			UIF			58.97
			Medical Aid			2,000.00
			Bonus Accr	ual		442.00
		DE	Bonus Accr	ual		442.00
DESCRIPTION		DE			LANCE	442.00 AMOUNT
DESCRIPTION Pension		DE			0.00	
	Applied	DE				AMOUNT
Pension Med. Aid Tax Credit PAYE Tax	Applied	DE			0.00	AMOUNT 200.00
Pension Med. Aid Tax Credit PAYE Tax UIF Contribution	1. 1.	DE			0.00 0.00 0.00 0.00	AMOUNT 200.00 -414.50 1,330.09 58.97
Pension Med. Aid Tax Credit PAYE Tax UIF Contribution MED AID EMPLOYE	1. 1.	DE		BA	0.00 0.00 0.00 0.00 0.00	AMOUNT 200.00 -414.50 1,330.09 58.97 1,250.00
Pension Med. Aid Tax Credit PAYE Tax UIF Contribution MED AID EMPLOYE Staff Loans	1. 1.	DE		BA	0.00 0.00 0.00 0.00 0.00 1,250.00	AMOUNT 200.00 -414.50 1,330.09 58.97 1,250.00 250.00
Pension Med. Aid Tax Credit PAYE Tax UIF Contribution MED AID EMPLOYE Staff Loans Staff Saving	1. 1.	DE		BA	0.00 0.00 0.00 0.00 1,250.00 1,500.00	AMOUNT 200.00 -414.50 1,330.09 58.97 1,250.00 250.00 1,500.00
Pension Med. Aid Tax Credit PAYE Tax UIF Contribution MED AID EMPLOYE Staff Loans	1. 1.	DE		BA	0.00 0.00 0.00 0.00 0.00 1,250.00	AMOUNT 200.00 -414.50 1,330.09 58.97 1,250.00 250.00
Pension Med. Aid Tax Credit PAYE Tax UIF Contribution MED AID EMPLOYE Staff Loans Staff Saving	1. 1.	DE		BA	0.00 0.00 0.00 0.00 1,250.00 1,500.00 0.00	AMOUNT 200.00 -414.50 1,330.09 58.97 1,250.00 250.00 1,500.00
Pension Med. Aid Tax Credit PAYE Tax UIF Contribution MED AID EMPLOYE Staff Loans Staff Saving	E	0.00	DUCTIONS	BA	0.00 0.00 0.00 0.00 1,250.00 1,500.00 0.00	AMOUNT 200.00 -414.50 1,330.09 58.97 1,250.00 250.00 1,500.00 250.00
Pension Med. Aid Tax Credit PAYE Tax UIF Contribution MED AID EMPLOYE Staff Loans Staff Saving CLUB FEE	DUE			BA	0.00 0.00 0.00 0.00 1,250.00 1,500.00 0.00	AMOUNT 200.00 -414.50 1,330.09 58.97 1,250.00 250.00 1,500.00 250.00 4,424.56 6,745.44

(7) **[80]**

-8-COMPUTERISED FINANCIAL SYSTEMS N5

EXAMINATION NUMBER

Calculating Nett profit	
Sales	150000.00
Minus Cost of Sales	1250000.00
GROSS PROFIT	250000.00
Plus: Other Income	1450.00
Interest Received	900.00
Profit on sales of Equipment	550.00
GROSS INCOME	251450.00
LESS: OTHER EXPENSES	2600.00
Interest paid	800.00
Depreciation	1800.00
NETT PROFIT	248850.00

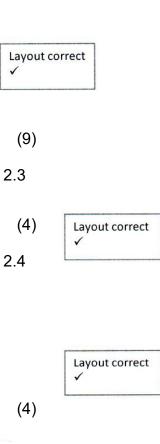
Note to the CASH FLOW	
Reconciliation	
Nett Profit	248850.00
Increase in Debtors	-2000.00
Increase in Stock	-25000.00
Decrease in Creditors	-10000.00
Interest received	-900.00
Interest paid	800.00
Profit with sale of Equipment	-550.00
	211200.00
Cash Received from Debtors	
Sales	1500000.00
Increase in Debtors	-2000.00
Cash Received from Debtors	1498000.00
Cash Paid to Suppliers	
Sales	-1500000.00
Nett Profit	248850.00
	-1251150.00
Increase in Stock	-25000.00
Decrease in Creditors	-10000.00
Interest received	-900.00
Interest paid	800.00
Profit with sale of Equipment	-550.00
Cash Paid to Suppliers	-1286800.00

240030.00	
-1251150.00 🗸	
-25000.00	
-10000.00	
-900.00	

2.2

(10)

2.1



2.5 (1) 2.7 (1) 2.6 (1)

Line horizontal and vertical	v
All amounts number and two decimals	\checkmark
Header with Examination number left and Question 2 right	\checkmark

[30]

-9-COMPUTERISED FINANCIAL SYSTEMS N5

Cost for Raw material Used		3680000	√	3.1.1	
Opening Raw material	400000		√		
Plus: Raw material Purchases	3500000] ✓		
Freight on raw materials	30000		1		
	3930000		~		
Less: Closing stock Raw Materials	250000	3680000	√		(6)
Plus: Direct Wage		1400000	√		(0)
PRIMARY COST		5080000	√	3.1.2	(2)
FACTORY OVERHEADS		300000	~	3.1.3	()
Factory Rent	200000		v	•••••	
Depreciation on factory equipment	12000		~		
Electricity 80% factory	88000] ✓		(4)
Production cost before finished goods		5380000	~	3.1.4	
Plus: Opening Stock for work in process		250000	 Image: A second s		
		5630000	~		
Minus: Closing Stock for goods in process		180000]✓		<i>(</i> _)
PRODUCTION COST		5450000	√		(5)
INCOME STATEMENT SECTION				3.1.5	
Sales		9500000	√		
Less: Cost of Sales		5450000	V		
Gross Profit		4050000	√		
Plus : Other Income		1000	~		
Gross income		4051000	✓		
Less: Other Expenses		70000	✓		
Delivery cost on finished goods sold	23000		√		
Depreciation on delivery vehicles	25000		✓		
Electricity 20% administration	22000		11		(4.4.)
NETT PROFIT		3981000	~		(11)
Amount with no desimals			1	0.0	(4)
Amount with no decimals	ation 2 right		~	3.3	(1)
Footer with Examination number left and Que	estion 3 right		[30]	3.4	(1)
TOTAL			1301		[30]

COMPUTERISED FINANCIAL SYSTEMS N5

EXAMINATION NUMBER

QUESTION 4

DATE		QUANTITI	ES			AVERAGE				COST PI	RICE			Bold italics; and centre.
MARCH	PURCHASES	SALES		ON HAND		PRICE		PURCHASES		SALES		ON HAND		een ee
1				25		R 100.00						R 2,500	~	L
5	100	~	1	125	~	R 116.00	~	R 12,000	~			R 14,500	~	
10	250			375		R 135.33		R 36,250	~			R 50,750	~	
12		275		100	~	R 135.33	~			R 37,216	~	R 13,534	~	
18	50			150		R 141.90		R 7,750	~			R 21,285	~	
20		120	~	30	~	R 141.90	~			R 17,028	~	R 4,257	~	
28	210			240	~	R 175.24	~	R 37,800	~			R 42,058	~	
29		225	~	15		R 175.24				R 39,429		R 2,629	1	
Total	610	620		15				R 93,800						

Average cost column currency; bold and two decimals Line Horizontal and vertical Cost price columns (currency ; no decimals) Average cost column currency; bold and two decimals Line Horizontal and vertical

[30]

1

-10-

-11-COMPUTERISED FINANCIAL SYSTEMS N5

EXAMINATION NUMBER

		NORMAL IN	COME					OVER TIME INCOM		OVER TIME		COME		GROSS			DED	UCT	IONS			Total	Nett	1	Heading bold
EMPLOYEES	S HRS RATE AMOUNT	-	HRS	RATE	AMOUNT		INCOME		PENS	PAYE		MED AID		UIF	Deductions	Income		italics; centre and fon							
			3 ALCONTON	(REGISTO)	100000	100000	and the second	000000000000000000000000000000000000000			1.0.0					7.50%	25%		8%		1%				14
Adams	40	R 85	R 3,400	1		R 128	R 638	1	R 4,038	~	R 303 ✓	R 934	1	R 323		R 40 ✓	R 1,600 ✓	R 2,438	1						
Goolam	39			1 B		R 113			R 2,925	1	R 219 ✓	R 676	~	R 234	~	R 29 ✓	R 1,159 ✓	R 1,766	1						
V Safi	40			100		7 R 120	R 840	~	R 4,040	1	R 303 ✓	R 934	1	R 323	1	R 40	R 1,601 ✓	R 2,439	1						
OTAL			R 9,525			R 360	R 1,478		R 11,003		R 825	R 2,544		R 880		R 110	R 4,360	R 6,643							

Currency no decimals

1

Footer with examination number left and question 5

Income
[30]

TOTAL: 200

QUESTION 5